The Annual Quality Assurance Report (AQAR) of the IQAC (2014-15) H.C.D.G.College, NITAIPUKHURI Sivasagar , Assam 785671

All NAAC accredited institutions will submit an annual self-reviewed progress report to NAAC, through its IQAC. The report is to detail the tangible results achieved in key areas, specifically identified by the institutional IQAC at the beginning of the academic year. The AQAR will detail the results of the perspective plan worked out by the IQAC. (*Note: The AQAR period would be the Academic Year. For example, July 1, 2012 to June 30, 2013*)





Mobile:

| Name of the IQAC Co-ordinator: | Dr. Sudhir Kumar Das |
|--------------------------------|----------------------|
| Mobile: | 9435674992 |
| IQAC e-mail address: | iqachcdg@gmail.com |
| | |

1.3 NAAC Track ID (For ex. MHCOGN 18879)

ASCOGN11989

| 1.4 NAAC Executive Committee No. & Date: | Е |
|--|---|
| (For Example EC/32/A&A/143 dated 3-5-2004. | _ |
| This EC no. is available in the right corner-botto | m |
| of your institution's Accreditation Certificate) | |

EC/34/126 dated 4th Nov.2004

1.5 Website address:

www.hcdg.org.in

Web-link of the AQAR:

www.hcdg.org.aqar

For ex. http://www.ladykeanecollege.edu.in/AQAR2012-13.doc

1.6 Accreditation Details

| Sl. No. Cycle | Grade | CGPA | Year of | Validity | |
|---------------|-----------------------|-------|------------|---------------|--------|
| 51. INO. | Cycle | Glade | Glade COPA | Accreditation | Period |
| 1 | 1 st Cycle | С | | 2004 | 5 Year |
| 2 | 2 nd Cycle | | | | |
| 3 | 3 rd Cycle | | | | |
| 4 | 4 th Cycle | | | | |

1.7 Date of Establishment of IQAC : DD/MM/YYYY

15.07.2008

2013-2014

1.8 AQAR for the year (for example 2010-11)

1.9 Details of the previous year's AQAR submitted to NAAC after the latest Assessment and Accreditation by NAAC (*(for example AQAR 2010-11submitted to NAAC on 12-10-2011)*

| i. | AQAR_ | 2010-11 | 29.08.14 | _(DD/MM/YYYY)4 |
|----|-------|---------|----------|----------------|
|----|-------|---------|----------|----------------|

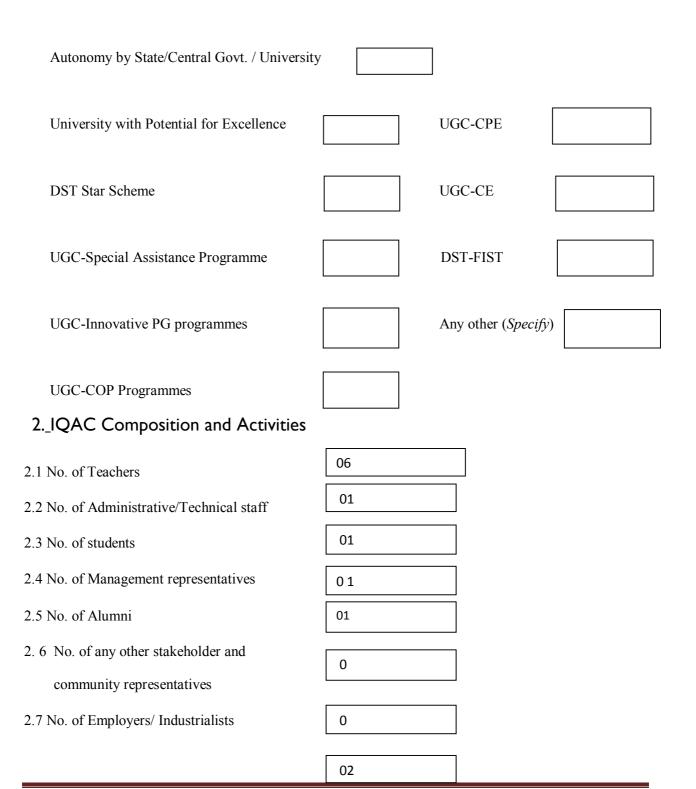
- ii. AQAR____2011-12___29.08.14___(DD/MM/YYYY)
- iii. AQAR____2012- 13 _29.08.14____(DD/MM/YYYY)
- iv. AQAR____2013-14__29.08.14___(DD/MM/YYYY)
- v. AQAR----- 2014-15 24.12 15

| 1.10 Institutional Status | |
|--------------------------------|--|
| University | State * Central Deemed Private |
| Affiliated College | Yes * No |
| Constituent College | Yes No * |
| Autonomous college of UGC | Yes No * |
| Regulatory Agency approved In | nstitution Yes No * |
| (eg. AICTE, BCI, MCI, PCI, NO | CI) |
| Type of Institution Co-educa | ation * Men Women |
| Urban | Rural * Tribal |
| Financial Status Grant- | in-aid * UGC 2(f) * UGC 12B * |
| Grant-in- | aid + Self Financing Totally Self-financing |
| 1.11 Type of Faculty/Programme | |
| Arts * Science | e Commerce Law PEI (Phys Edu) |
| TEI (Edu) Engineer | ing Health Science Management |
| Others (Specify) | Study Centre of Distance Education of KKHSOU (Krishna Kanta Handique Open |

1.12 Name of the Affiliating University (for the Colleges)

Dibrugarh University, Dibrugarh

1.13 Special status conferred by Central/ State Government-- UGC/CSIR/DST/DBT/ICMR etc



Revised Guidelines of IQAC and submission of AQAR

| 2.8 No. of other Ext | ternal Experts | | | | | |
|----------------------|------------------------|-------------|-------------|------------|--------------|-------------------|
| 2.9 Total No. of mer | nbers | | 12 | | | |
| 2.10 No. of IQAC m | neetings held | | 04 | | | |
| 2.11 No. of meeting | s with various stakeho | olders: | No. | | Faculty | 4 |
| Non-Teach | ning Staff Students | 0 | Alumni | 01 | Others | |
| | | | | | | |
| 2.12 Has IQAC rece | eived any funding from | n UGC dı | uring the y | /ear? Y | es * | No |
| If yes, me | ention the amount | Rs. 3 L | akhs | | | |
| 2.13 Seminars and C | Conferences (only qua | lity relate | d) | | | |
| (i) No. of Sem | inars/Conferences/W | orkshops | /Symposia | a organize | ed by the IQ | AC |
| Total Nos. | 0 International | 0 | National | 0 S | tate 0 | Institution Level |
| (ii) Themes | Mind Power and M | otivationa | al Lecture | | | |
| | | | | | | |

2.14 Significant Activities and contributions made by IQAC

Organized Talk on building scientific temperament

2.15 Plan of Action by IQAC/Outcome

The plan of action chalked out by the IQAC in the beginning of the year towards quality enhancement and the outcome achieved by the end of the year *

| Plan of Action | Achievements |
|------------------------|-------------------------------------|
| 1. Stress on syllabus | 1. Improvement in performance of |
| transaction and making | students in annual examination |
| students confident of | and improved results in the |
| facing the examination | University conducted |
| 2. Inclusion of add on | examination. |
| computer skill | 2. Students pass out with an add on |

| development | course | job oriented certificate along |
|--|--|--------------------------------|
| | | with the traditional course. |
| * Attach the Academi | c Calendar of the year | as Annexure. (2014-2015) |
| (Academic Calendar Annexu | re-I) | |
| | | * |
| 2.15 Whether the AQAR was | s placed in statutory bo | dy Yes No |
| Management , | Syndicate | Any other body |
| StressCondu | on academic performa on Career guidance. cting Remedial Classes aining regularity of clas | |

Part – B

Criterion – I

I. Curricular Aspects

| Level of the Programme | Number of existing Programmes | Number of programmes added during the year | Number of self-financing programmes | Number of value added / Career Oriented programmes |
|---------------------------|-------------------------------------|--|---|---|
| PhD | | | | |
| PG | | | | |
| UG | 1 | 0 | 0 | 0 |
| PG Diploma | | | | |
| Advanced Diploma | | | | |
| Diploma | | | | |
| Certificate | | | | |
| Others | 01 | | | |
| Total | 02 | 0 | 0 | 0 |

1.1 Details about Academic Programmes

| Interdisciplinary | 0 | | | |
|-------------------|---|---|-----------|--------|
| Innovative | 0 | 0 | 01 (Skill | Based |
| | | | computer | course |
| | | | under | IIT, |
| | | | Bombay) | |

1.2 (i) Flexibility of the Curriculum: CBCS/Core/Elective option / Open options (ii) Pattern of programmes:

| | Pattern | Number of programmes | |
|---|-----------------------|--------------------------------|---|
| | Semester | 06 | - |
| | Trimester | | |
| | Annual | | |
| 1.3 Feedback from stakeholders* (On all aspects) | Alumni Pare | nts Employers Students | * |
| Mode of feedback : Online | Manual * | Co-operating schools (for PEI) | |
| *Please provide an analysis of the feed | lback in the Annexure | | |

1.4 Whether there is any revision/update of regulation or syllabi, if yes, mention their salient aspects.

The syllabus provided to us by the affiliating university in 2011 continues to be taught.

1.5 Any new Department/Centre introduced during the year. If yes, give details.

Value added/Career oriented computer course started under Spoken Tutorial scheme of IIT, Bombay from this session with a batch of thirty six (36) students.

Criterion – II

2. Teaching, Learning and Evaluation

| 2.1 Total No. of | Total | Asst. Professors | Associate Professors | Professors | Others |
|-------------------|-------|------------------|----------------------|------------|--------|
| permanent faculty | 18 | 09 | 09 | 0 | 0 |
| | | | | | |

2.2 No. of permanent faculty with Ph.D.

05

2.3 No. of Faculty Positions Recruited (R) and Vacant (V) during the year

| Asst. | | Associa | ite | Profes | sors | Others | 5 | Total | |
|--------|------|---------|-----|--------|------|--------|---|-------|----|
| Profes | sors | Profess | ors | | | | | | |
| R | V | R | V | R | V | R | V | R | V |
| | | | | | | | | | |
| 0 | 06 | 0 | 0 | 0 | 0 | | | 0 | 06 |

0

2.4 No. of Guest and Visiting faculty and Temporary faculty



03

2.5 Faculty participation in conferences and symposia:

| No. of Faculty | International level | National level | State level |
|------------------|---------------------|----------------|-------------|
| Attended | 01 | 12 | |
| Presented papers | 01 | 12 | |
| Resource Persons | | | |

2.6 Innovative processes adopted by the institution in Teaching and Learning:

- Continuous Comprehensive Evaluation.
- Mock test
- Student Feedback on teachers
- 2.7 Total No. of actual teaching days during this academic year
- 2.8 Examination/ Evaluation Reforms initiated by the Institution (for example: Open Book Examination, Bar Coding, Double Valuation, Photocopy, Online Multiple Choice Questions)
- 2.9 No. of faculty members involved in curriculum restructuring/revision/syllabus development as member of Board of Study/Faculty/Curriculum Development workshop

204

2.10 Average percentage of attendance of students

85

Mock Test

conducted

2.11 Course/Programme wise distribution of pass percentage: 2014-15

| Title of the Programme | Total no. of students | Division | | | | | |
|---------------------------|-----------------------|---------------|-----|------|-------|--------|--|
| | appeared | Distinction % | I % | II % | III % | Pass % | |

| B.A | 86 | 0 | 1.17 | 27.91 | 70.94 |
|-----|----|---|------|-------|-------|
| | | | | | |
| | | | | | |

2.12 How does IQAC Contribute/Monitor/Evaluate the Teaching & Learning processes :

a. By conducting continuous comprehensive evaluation of students through Internal Assessment by every department.

- b. Students have access to their answer scripts and their mistakes and weaknesses pointed out to them.
- c. Conducting Group Discussions/Seminars for students.
- d. Conducting Remedial Classes for academically disadvantaged students.
- e. Conducting Mock Test.
- 2.13 Initiatives undertaken towards faculty development

| Faculty / Staff Development Programmes | Number of faculty benefitted |
|--|---------------------------------|
| Refresher courses | 01 |
| UGC – Faculty Improvement Programme | 0 |
| HRD programmes | 0 |
| Orientation programmes | 02 |
| Faculty exchange programme | 0 |
| Staff training conducted by the university | 0 |
| Staff training conducted by other institutions | 0 |
| Summer / Winter schools, Workshops, etc. | 03 |
| Others | |

2.14 Details of Administrative and Technical staff

| Category | Number of Permanent Employees | Number of Vacant Positions | Number of permanent positions filled during the Year | Number of positions filled temporarily |
|----------------------|-------------------------------------|----------------------------------|---|--|
| Administrative Staff | 08 | 01 | 0 | 02 |
| Technical Staff | 0 | 0 | 0 | |

Criterion – III

3. Research, Consultancy and Extension

3.1 Initiatives of the IQAC in Sensitizing/Promoting Research Climate in the institution

By encouraging teachers to go for research in their own disciplines and providing them with all possible academic support to pursue M.Phil and Ph.D. Programme.

3.2 Details regarding major projects

| | Completed | Ongoing | Sanctioned | Submitted |
|---------------------|-----------|---------|------------|-----------|
| Number | | | | |
| Outlay in Rs. Lakhs | | | | |

3.3 Details regarding minor projects

| | Completed | Ongoing | Sanctioned | Submitted |
|---------------------|-----------|---------|------------|-----------|
| Number | | | | |
| Outlay in Rs. Lakhs | | | | |

3.4 Details on research publications

| | International | National | Others |
|--------------------------|---------------|----------|--------|
| Peer Review Journals | | | 03 |
| Non-Peer Review Journals | | | |
| e-Journals | | | |
| Conference proceedings | | | |

3.5 Details on Impact factor of publications:

| Range | | Average | * | h-index | | Nos. in SCOPUS |
|-------|--|---------|---|---------|--|----------------|
|-------|--|---------|---|---------|--|----------------|

3.6 Research funds sanctioned and received from various funding agencies, industry and other organisations

| Nature of the Project | Duration Year | Name of the funding Agency | Total grant sanctioned | Received |
|-----------------------|------------------|----------------------------|------------------------|----------|
| Major projects | | | | |

| Minor Projects | | |
|---|--|--|
| Interdisciplinary Projects | | |
| Industry sponsored | | |
| Projects sponsored by the University/ College | | |
| Students research projects (other than compulsory by the University) | | |
| Any other(Specify) | | |
| Total | | |

| 3.7 No. of books published | i) W | ith ISBN No. | 39 C | hapters in I | Edited Bo | ooks 03 | |
|------------------------------|----------------|------------------------------------|------------------|--------------|-----------------------|------------------|---------------|
| 3.8 No. of University Depar | , | ithout ISBN No s receiving fund | _ | | | | |
| | UGC- DPE | SAP | CAS | | ST-FIST 3T Scher | ne/funds | |
| - | Auton INSPI | | CPE CE | | 3T Star S ny Other | Scheme (specify) | |
| 3.10 Revenue generated three | ough c | consultancy | NIL | | | | |
| 3.11 No. of conferences | | Level | International | National | State | University | College |
| organized by the Institut | tion | Number Sponsoring agencies | | | | | 01 College |
| 3.12 No. of faculty served a | s expe | erts, chairperson | ns or resource p | ersons | 02 | _ | |
| 3.13 No. of collaborations | | Internatio | nal <u>o</u> Na | tional 0 | | Any other | 0 |
| 3.14 No. of linkages created | l durin | g this year | 0 | | | | |
| 3.15 Total budget for resear | ch for | current year in | lakhs : | | | | |
| From Funding agency | | From 1 | Management of | University | //College | | |
| Total | | | | | | | |

3.16 No. of patents received this year

| Type of Patent | | Number |
|----------------|---------|--------|
| National | Applied | 0 |
| Inational | Granted | 0 |
| International | Applied | 0 |
| International | Granted | 0 |
| Commercialised | Applied | 0 |
| Commercialised | Granted | 0 |

3.17 No. of research awards/ recognitions received by faculty and research fellows Of the institute in the year

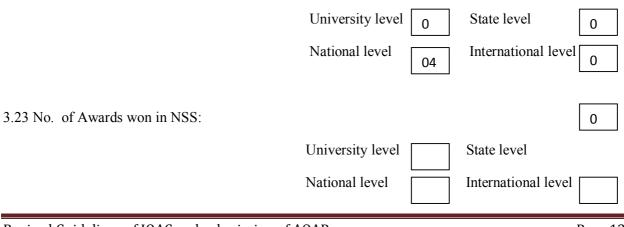
| Total | International | National | State | University | Dist | College |
|-------|---------------|----------|-------|------------|------|---------|
| | | | | | | |

| 3.18 No. of faculty from the Institution who are Ph. D. Guides and students registered under them | 0 |
|---|---|
| 3.19 No. of Ph.D. awarded by faculty from the | Institution 0 |
| 3.20 No. of Research scholars receiving the Fe | ellowships (Newly enrolled + existing ones) |
| JRF 0 SRF 0 | Project Fellows 0 Any other |

3.21 No. of students Participated in NSS events: 05

| University level | State level | , |
|------------------|---------------------|---|
| National level | International level | |

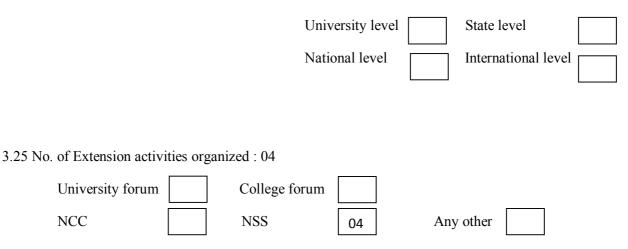
3.22 No. of students participated in NCC events: 0



0

3.24 No. of Awards won in NCC:

NCC



3.26 Major Activities during the year in the sphere of extension activities and Institutional Social Responsibility

- On the World Environment Day (June-5) a sapling plantation programme was undertaken by the college.
- The NSS volunteers of the college undertook two cleanliness drives to clean up the market area • of Nitaipukhuri and completed the task. The NSS also took up another task of cleaning the surrounding of the college with the help of local youths. Both these drives were successfully completed.

Criterion – IV 4. Infrastructure and Learning Resources

4.1 Details of increase in infrastructure facilities:

| Facilities | Existing | Newly created | Source of Fund | Total |
|--|-------------|---------------|-------------------|-----------|
| Campus area | 11 | 0 | 0 | 0 |
| | Bighas/1.77 | | | |
| | hectares | | | |
| Class rooms | 10 | 0 | 0 | 10 |
| Laboratories | 02 | 0 | | 02 |
| Seminar Halls | 01 | 0 | | 01 |
| No. of important equipments purchased $(\geq 1-0 \text{ lakh})$ during the current year. | | | | 15 |
| Value of the equipment purchased during the year (Rs. in Lakhs) | 32,53,768 | | UGC | 32,53,768 |

| Others | | |
|--------|--|--|
| | | |

4.2 Computerization of administration and library

| The college office has been totally computerized. | |
|---|--|
| | |
| | |

4.3 Library services:

| | Existing | 2013-14 | Newly | added | Total 2 | 014-15 |
|---------------------|----------|------------|-------|--------|---------|--------|
| | No. | Value | No. | Value | No. | Value |
| | | (Rs.) | | (Rs.) | | (Rs.) |
| Text Books | 5718 | 726281 | 1015 | 172990 | 6733 | 899271 |
| Reference Books | 379 | 148783 | 205 | 62353 | 584 | 211136 |
| e-Books | Nlist | Subscript | | | | |
| | | ion | | | | |
| Journals | 15 | 20285 | 03 | 6495 | 18 | 26780 |
| e-Journals | Nlist | subscripti | | | | |
| | | on | | | | |
| Digital Database | 0 | 0 | 0 | 0 | 0 | 00 |
| CD & Video | 0 | 0 | 0 | 0 | 0 | 00 |
| Others (Newspapers) | 08 | 18600 | 01 | 1800 | 09 | 20400 |

4.4 Technology up gradation (overall)


| | Total Computers | Computer Labs | Internet | Browsing Centres | Computer Centres | Office | Depart- ments | Others |
|----------|--------------------|------------------|----------|---------------------|---------------------|--------|------------------|--------|
| Existing | 29 | 01 | 01 | 01 | 01 | 02 | 07 | 01 |
| Added | 20 | 01 | 19 | 01 | | | 0 | |
| Total | 49 | 02 | 20 | 02 | 01 | 02 | 07 | 01 |

4.5 Computer, Internet access, training to teachers and students and any other programme for technology upgradation (Networking, e-Governance etc.)

| | Library has been connected to inflibnet and Nlist. Teachers | |
|-------|---|--|
| Revis | and students can now access the research journals through | |
| | Internet. | |

4.6 Amount spent on maintenance in lakhs :

- i) ICT
- ii) Campus Infrastructure and facilities
- iii) Equipments
- iv) Others



Total : 80,000

Criterion – V

5. Student Support and Progression

5.1 Contribution of IQAC in enhancing awareness about Student Support Services

On the day of counselling at the beginning of the session students are informed about the Support System like the book bank/financial assistance provided to them.

5.2 Efforts made by the institution for tracking the progression

Student progression report maintained to track their progress after completion of their graduation.

The college conducts Career Counselling sessions for the Semster students guiding them into different careers

| | UG | PG | Ph. D. | Others |
|-----------------------------------|-------|----|--------|--------|
| 5.3 (a) Total Number of students | 276 | 0 | 0 | 0 |
| (b) No. of students outside the s | state | C |) | |

| Men | No 88 | | %).55 | Women | No 129 | % 59.44 | | | | | |
|---------|----------|------|-----------|--------------------------|-----------|------------|----|--------|--------|--------------------------|-------|
| | 00 | 7(| 5.55 | | 129 | 39.44 | | | | | |
| | | Last | t Year 2 | 2012-13 | | | 1 | This ` | Year20 | 13-14 | |
| General | SC | ST | OBC | Physically Challenged | Total | General | SC | ST | OBC | Physically Challenged | Total |
| 01 | 12 | 26 | 165 | 0 | 204 | 12 | 05 | 31 | 169 | 0 | 217 |

Demand ratio 117/150

Dropout: 37.17 %

5.4 Details of student support mechanism for coaching for competitive examinations (If any)

No. of students beneficiaries

0

5.5 No. of students qualified in these examinations

| NET | 0 | SET/SLET | 0 | GATE | 0 | CAT | 0 |
|-------------|---|-----------|---|------|---|--------|---|
| IAS/IPS etc | 0 | State PSC | 0 | UPSC | 0 | Others | |

5.6 Details of student counselling and career guidance

| There is a Career Guidance Cell which provides students with various relevant information on pursuing a right career. | | | | |
|---|-----|--|--|--|
| No. of students benefitted | 204 | | | |

5.7 Details of campus placement

| | Off Campus | | |
|---------------------------------------|------------------------------------|------------------------------|---------------------------|
| Number of Organizations Visited | Number of Students Participated | Number of Students Placed | Number of Students Placed |
| 0 | 0 | 0 | 0 |

5.8 Details of gender sensitization programmes

The Women's Cell of the college conducts gender sensitization meetings on a regular basis.

5.9 Students Activities

| 5.9.1 | No. of students | participated in Spo | orts, Games and other events |
|-------|-----------------|---------------------|------------------------------|
| | | | |

| | State/ University level | | National level | | International level | |
|---------|----------------------------|-------------|---------------------|-----------|---------------------|--|
| | No. of students participa | ited in cul | ltural events | | | |
| | State/ University level | | National level | | International level | |
| 5.9.2 | No. of medals /awards v | von by stu | idents in Sports, 0 | Games and | l other events | |
| Sports | : State/ University level | | National level | | International level | |
| Cultura | l: State/ University level | | National level | | International level | |

5.10 Scholarships and Financial Support

| | Number of students | Amount |
|--|--------------------|--------|
| Financial support from institution | 06 | 10,000 |
| Financial support from government | Not received yet | |
| Financial support from other sources | | |
| Number of students who received International/ National recognitions | | |

5.11 Student organised / initiatives

| Fairs | : State/ University level | | National level | | International level | |
|---|---------------------------|--|----------------|--|---------------------|--|
| Exhibition | : State/ University level | | National level | | International level | |
| 5.12 No. of social initiatives undertaken by the students | | | | | | |
| 5.13 Major grievances of students (if any) redressed: | | | | | | |

Criterion – VI

6. Governance, Leadership and Management

6.1 State the Vision and Mission of the institution

The institution aims at

- Providing an academic atmosphere of Higher Education to the rural students of this backward area at par with any other urban institution of higher education so that parents do not have to send their wards to far away places to pursue higher education.
- To make these rural students confident by educating them to face a competitive atmosphere in life in a meaningful way.
- To make them capable to contribute in the economic growth of the society.
- To inculcate in them a feeling of nationalism so that they can be a part of the development process the country is experiencing now.

6.2 Does the Institution has a management Information System

| No | | |
|----|--|--|
| | | |

6.3 Quality improvement strategies adopted by the institution for each of the following:

6.3.1 Curriculum Development

University provided Curriculum taught.

- 6.3.2 Teaching and Learning
 - Mock Test just before the End Semester examination.
 - Remedial Classes for weaker students.
 - Training the students to participate in Seminars and Group Discussions.

- 6.3.3 Examination and Evaluation
 - Internal Assessments are conducted as per the University regulations.
 - Other types of Class Tests are also conducted to test the comprehensibility of the students.
- 6.3.4 Research and Development

A total of 6 members have been awarded Ph. D. And four more teachers have been enrolled for their doctoral degrees.

- 6.3.5 Library, ICT and physical infrastructure / instrumentation
 - Library has been connected to the Inflibnet and Nlist. Teachers and students now can access research journal through Internet.
 - 19 new internet browsing terminals have been provided to the students and teachers in the Language Laboratory of the college.
- 6.3.6 Human Resource Management

6.3.7 Faculty and Staff recruitment

The institution follows the Govt. Of Assam rules and regulations announced from time to time in the matter of recruitment of Faculty and Staff.

6.3.8 Industry Interaction / Collaboration

6.3.9 Admission of Students

A very transparent Admission Process has been followed observing the rules and regulations as laid down by the Govt. of Assam.

6.4 Welfare schemes for

| Teaching | Thrift Society from which teaching Staff can take advance and repay the |
|--------------|---|
| | same on very low rate of interest. |
| Non teaching | They too are members of the Thrift |
| | Society |
| Students | Financial assistance for BPL students in the matter of Admission and Book Bank facility for free supply of books. |

| 6.5 Total corpus fund generated | 0 | | | | |
|--|----|-----|---|----|--|
| 6.6 Whether annual financial audit has been do | ne | Yes | * | No | |

6.7 Whether Academic and Administrative Audit (AAA) has been done?

| Audit Type | Ex | ternal | Internal | | |
|----------------|--------|--------------|----------|-------------------|--|
| | Yes/No | Agency | Yes/No | Authority | |
| Academic | No | | Yes | | |
| Administrative | Yes | Govt Auditor | Yes | Governing Body | |

6.8 Does the University/ Autonomous College declares results within 30 days?

| | For UG Programmes | Yes | * | No | | |
|---|-------------------|-----|---|----|--|--|
| | For PG Programmes | Yes | | No | | |
| Revised Guidelines of IQAC and submission of AQAR | | | | | | |

6.9 What efforts are made by the University/ Autonomous College for Examination Reforms?

6.10 What efforts are made by the University to promote autonomy in the affiliated/constituent colleges?

6.11 Activities and support from the Alumni Association

6.12 Activities and support from the Parent - Teacher Association

6.13 Development programmes for support staff

6.14 Initiatives taken by the institution to make the campus eco-friendly

Plantation of trees taken up every year on the Environment Day (June -5th)

Separate dustbins for biodegradable and non biodegradable materials.

Criterion – VII

7. Innovations and Best Practices

7.1 Innovations introduced during this academic year which have created a positive impact on the functioning of the institution. Give details.

A new Language Lab has been opened in the college. Students are encouraged to use the lab and improve their knowledge of English and other local languages.

7.2 Provide the Action Taken Report (ATR) based on the plan of action decided upon at the beginning of the year

The session (2013-14) continues and at the end of the session ATR will be produced.

7.3 Give two Best Practices of the institution (please see the format in the NAAC Self-study Manuals)

- Mock Test before the End Semester examination.
- Student Feedback on teachers.

*Provide the details in annexure (annexure need to be numbered as i, ii,iii)

7.4 Contribution to environmental awareness / protection

- Conducting regular Awareness Camps in and around the villages situated near the college.
- Carrying out of Cleanliness Drives in and around the college.

| Strength : Quality of teaching staff. Weakness: Regular intake of academically disadvantaged and economically backward students poses a serious threat to the academic atmosphere of the college. Because of the economic backwardness of the area no self financing course can be started. Opportunity: The college is gradually improving its infrastructure and can begin some more market oriented courses to its existing programmes to attract more students. Threat: The alarming dropout rate has been a cause of concern for the college. | 7.5 W | hether | environmental audit was conducted? Yes No * | |
|---|-------|--------|--|-----------|
| | 7.6 A | | Weakness: Regular intake of academically disadvantaged and economically backward students poses a serious threat to the academic atmosphere of the college. Because of the economic backwardness of the area no self financing course can be started. Opportunity: The college is gradually improving its infrastructure and can begin some more market oriented courses to its existing programmes to attract more students. Threat: The alarming dropout rate has been a cause of concern for | Analysis) |

8. Plans of institution for next year

- To improve student enrollement to various courses the college offers.
- To improve physical infrastructure of the institution.
- To check dropout rate.
- To begin Value based education.

Name Dr. Sudhir Kumar Das

Name: Dr. Sanjib Kumar Borgohain

Signature of the Coordinator, IQAC

Signature of the Chairperson, IQAC
